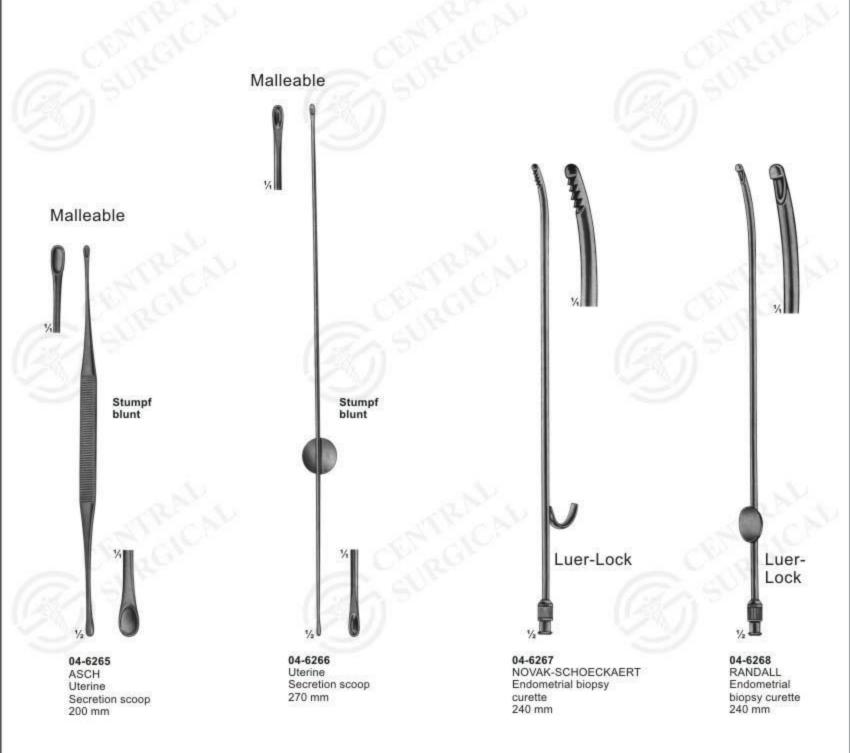
Biopsy Curettes



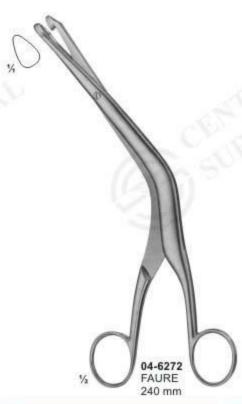


Biopsy Forceps



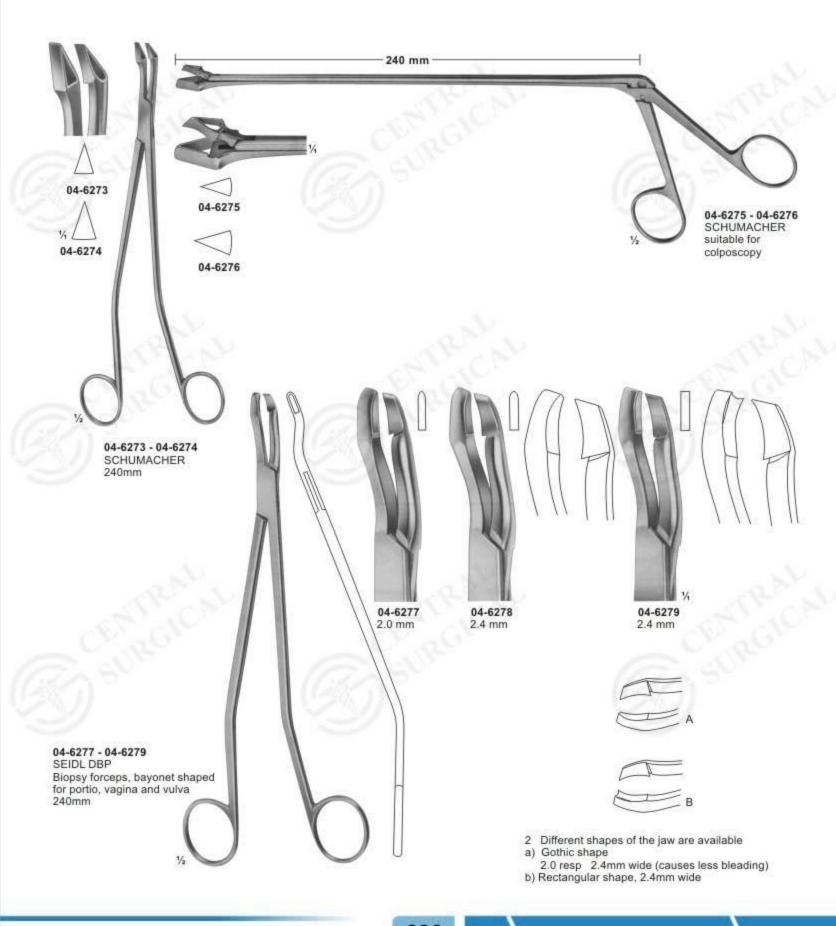




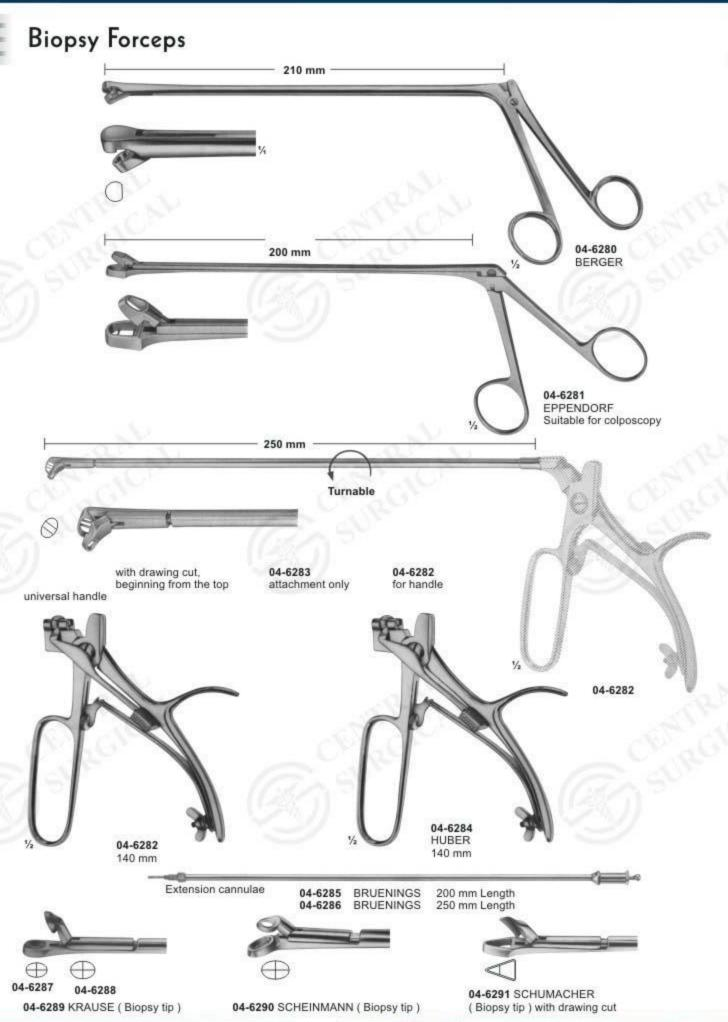




Biopsy Forceps








Uterine Scoops

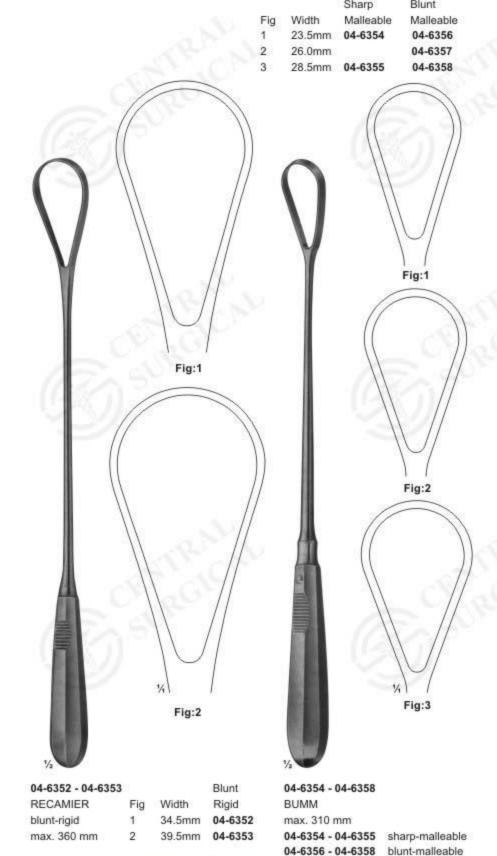
Table of Recamier Sharp	Blunt	
Fig Width Rigid Malleable	Rigid	0 // //
00 4.5mm 04-6294		9 9
0 7.5mm 04-6295	04-6306	H. I. L. C. L. L.
1 8.5mm 04-6296 04-6317 2 10.5mm 04-6297 04-6318	04-6307 04-6308	Fig:00 Fig:0 Fig:1 4.5mm 7.5mm <u>8.</u> 5mm
3 12.0mm 04-6298 04-6319	04-6309	4.511111 7.511111 0.511111
4 14.0mm 04-6299 04-6320	04-6310	
5 15.0mm 04-6300 04-6321	04-6311	
6 16.5mm 04-6301 04-6322	04-6312	\\ \\ \\ \\ \\ \\ \\ \\ \\ \\ \\ \\ \\
7 18.0mm 04-6302 04-6323	04-6313	\\
8 19.5mm 04-6303 04-6324	04-6314	\\
9 21.5mm 04-6304	04-6315	
10 23.5mm 04-6305	04-6316	Fig.2 Fig.2 Fig.4 Fig.5
04-6294 - 04-6305 Sharp - Rigid 04-6317 - 04-6324 Sharp - Malleable		Fig:2 Fig:3 Fig:4 Fig:5 10.5mm 12mm 14mm 15mm
04-6306 - 04-6316 Blunt - Rigid	. \ \	
04-0300- 04-0310 Bluff - Rigid	0	
	1 2	
	6.8mm 8.5mm	\\ // \\ // \\ //
	1/4	
0	(1) (A) (A) (B)	
7		1 1 2 1 1
		Fig:6 Fig:7 Fig:8
		16.5mm 18mm 19.5mm
1 2	3 4	
6.8mm 8.5mm	10mm 11.5mm	
		((
		\\ // \\ //
		\\ // // //
		\\ // //
	1 1/2	\\ //
3 4	5 6	\\ //
10mm 11.5mm	13mm 14.5mm	
The second second		14 Width
	172A5	
		Fig:9 21.5mm Fig:10 23.5mm
		(())
1/2		\\ //
5 6		\\ //
13mm 14.5mm		\\ - //
100		
HINT I	E 100	\\ //
	1/4	\\\\\\\\\\\\\\\\\\\\\\\\\\\\\\\\\\\\\\\
04-6292 04-629		
SIMON SCHR	ODER RECAMIER	Fig:10
nax.240 mm max.3	10 mm max.300 mm	- 20.17

Uterine Curettes



Placenta-and Ovum Curettes





Vacuum Curettes

04-6359 - 04-6364

Suction curettes, stainless steel, fitting hose connection.

Working tips are smoothly rounded off, therefore no danger of perforation.



04-6365

Hose connection inside diam. 11 mm, curved, stainless steel.

The new connection between suction curette and hose connection, (04-6365)
Guarantees quick changing and free turning of the suction curettes on the hose connection.



04-6367

Strainer for tissues, plastic, for single use only, to be used for histopathological examination.

Gynaecological Instruments

